

Behavior-Driven Research.

RESTAURANT & GROCERY DELIVERY APP USAGE

## **Background & Methodology**



#### Background & Research Objectives

- Understand behaviors around users of select Restaurant and Grocery delivery apps from the start of covid vs now.
- How has usage changed during covid vs now?
- What is the share of new users on each app? What motivated the download?
- How satisfied are users with the app? What is their experience?
- How has purchasing decisions changed? What is the impact on brand loyalty?

#### **Methodology Overview**

• MFour utilized its Surveys on the Go Mobile App (SOTG) to trigger surveys based on observed digital behavior and usage of key apps.

#### 2 Key Groups

- Restaurant Delivery apps: DoorDash, UberEATS, Postmates
- Grocery Delivery apps: Amazon, Walmart, Instacart

#### Data Collection Period:

- Wave 1: March 23<sup>rd</sup>, 2020
- Wave 2: July 11<sup>th, 2022</sup>

#### Sample Specifications

- N=3,000 with n of 1500 per key group; n=500 per app
- 50/50 Gender split
- 50/50 Under / Over 35
- Nationally Representative



# FOOD DELIVERY APPS

## **COVID-19 Drove Demand for Food Delivery Services**

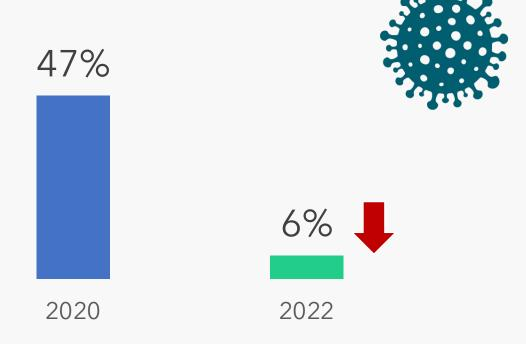
In 2022, there are significantly fewer downloads for food delivery apps related to COVID-19 concerns.



#### **Food Delivery App - New Users**

# 30% 16% 100 2020 2022

## **Delivery App Downloads Due to COVID-19**



MFour Digital App Users Research Study, July 2022 Base: Total Food Delivery App Users (1500/2208)

<sup>1.</sup> Q1. When did you first start using the Food Delivery Apps app on your mobile device? New Food App Users (437/355)

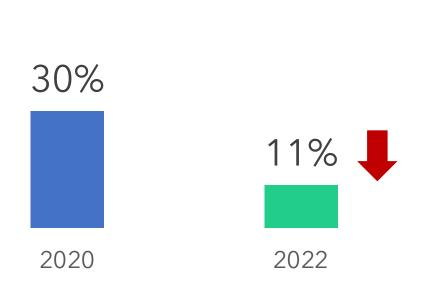
<sup>2.</sup> Q2. What was the primary reason for using the [INSERT APP] app? New Food App Users (437/XXX)

## Preference Continues to Drive Food Selection in 2022

mfour

Food safety concerns have decreased and is not a top factor for restaurant selection. Diners choose options based on their preferences for cuisine, familiarity and family.

#### **Food Delivery Concerns**



#### **Restaurant Selection Drivers**

	2020	2022
I want to order the type of food from this restaurant	32%	32%
It is the place I usually order from and trust	14%	15%
It's what my family and kids wanted	12%	12%
Had free / low delivery fees	12%	10%
Best value / most affordable	7%	9%
Had shortest delivery window	6%	7%
Had special offer or promotion	5%	7%
Recommended / had good reviews	4%	4%
Had "contactless delivery" option	3%	4%

MFour Digital App Users Research Study, July 2022
Base: Total Food Delivery App Users (1500/1532)

<sup>1.</sup> QF3. Did you have any concerns around the safety of your food preparation or delivery?

<sup>2.</sup> QF2. Reason For Choice - Why did you order from this restaurant? - Rank 1 Summary

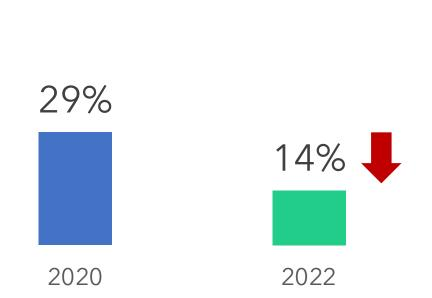
# **GROCERY DELIVERY APPS**

## **Grocery Delivery App Usage Significantly Down from 2020**

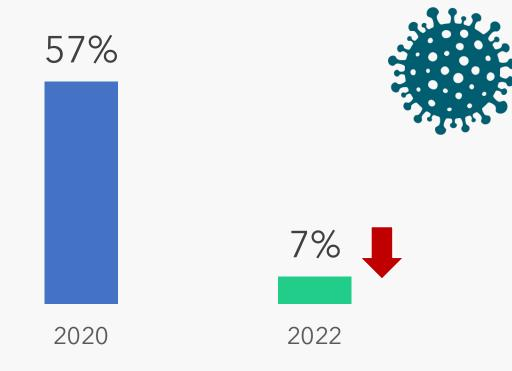
Like food apps, the demand for grocery apps have declined over the past two years. The easing of restrictions allow more users to return to stores and rely less on apps.



#### **Grocery Delivery App - New Users**



### **Grocery App Downloads Due to COVID-19**



MFour Digital App Users Research Study, July 2022 Base: Total Grocery Delivery App Users (1500/1844)

<sup>1.</sup> Q1. When did you first start using the Grocery Delivery Apps app on your mobile device? New Grocery App Users (445/280)

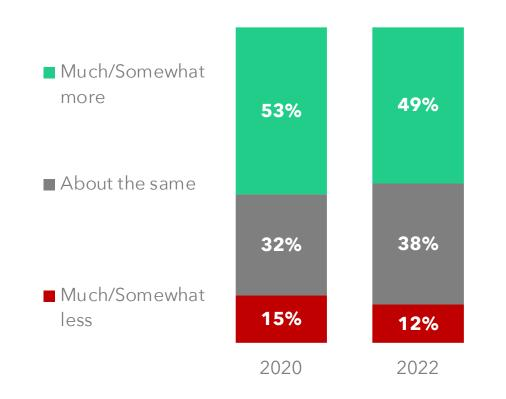
<sup>2.</sup> Q2. What was the primary reason for using the [INSERT APP] app? New Grocery App Users (445/280)

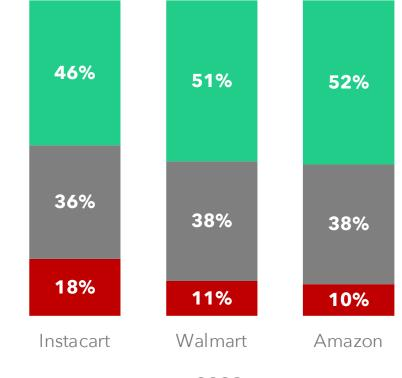
## **Shoppers Have Fully Adopted Grocery Delivery Apps**

Current users expect their usage of grocery delivery apps to increase if not remain the same. Walmart and Amazon users are driving the increased usage.



#### **Change in Usage - Current Users**





2022



It's just better.